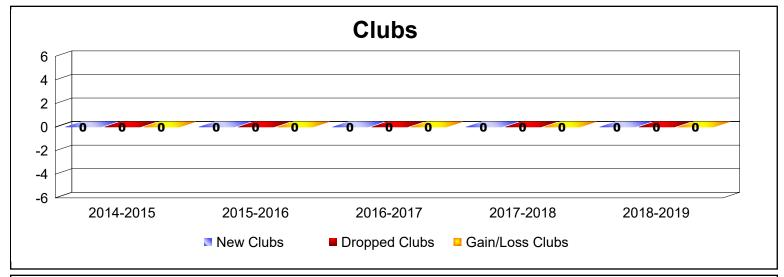
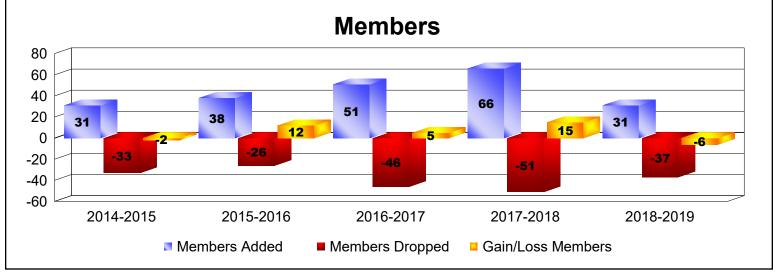
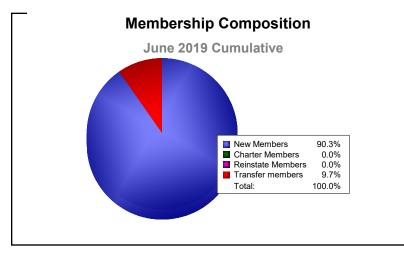
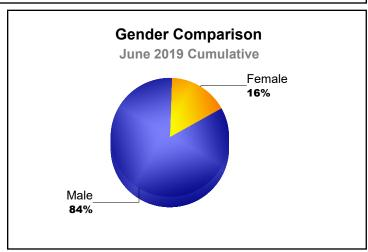
Year	New Clubs	Dropped Clubs	Gain/ Loss Clubs	New Members	Charter Members	Reinstate Members	Transfer Members	Total Member Added	Total Members Dropped	Gain/ Loss Members
2014-2015	0	0	0	26	0	1	4	31	-33	-2
2015-2016	0	0	0	38	0	0	0	38	-26	12
2016-2017	0	0	0	46	0	4	1	51	-46	5
2017-2018	0	0	0	50	1	14	1	66	-51	15
2018-2019	0	0	0	28	0	0	3	31	-37	-6
Average	0	0	0	38	0	4	2	43	-39	5



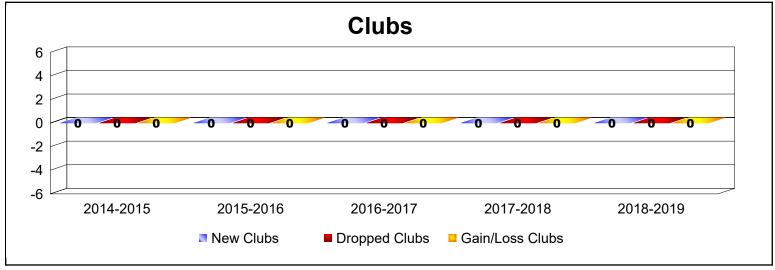


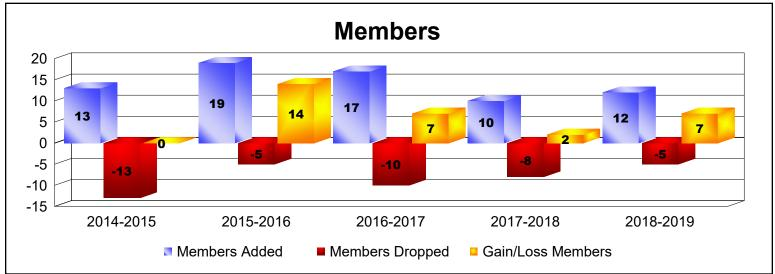


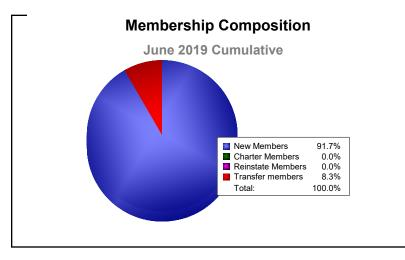


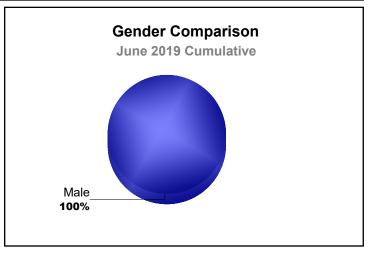
MBR0065 Page 1 of 3 10/23/2019 1:29:21PM

Year	New Clubs	Dropped Clubs	Gain/ Loss Clubs	New Members	Charter Members	Reinstate Members	Transfer Members	Total Member Added	Total Members Dropped	Gain/ Loss Members
2014-2015		0	0	12	0	1	0	13	-13	0
2015-2016	0	0	0	19	0	0	0	19	-5	14
2016-2017	0	0	0	16	0	1	0	17	-10	7
2017-2018	0	0	0	10	0	0	0	10	-8	2
2018-2019	0	0	0	11	0	0	1	12	-5	7
Average	0	0	0	14	0	0	0	14	-8	6

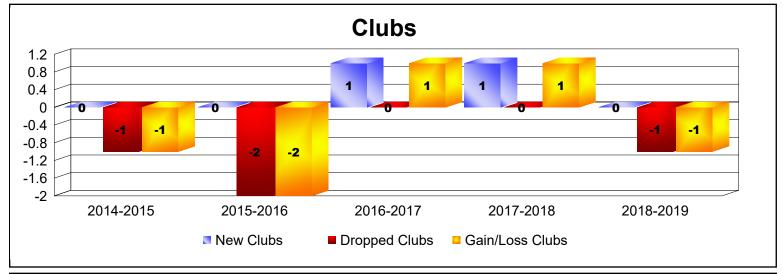


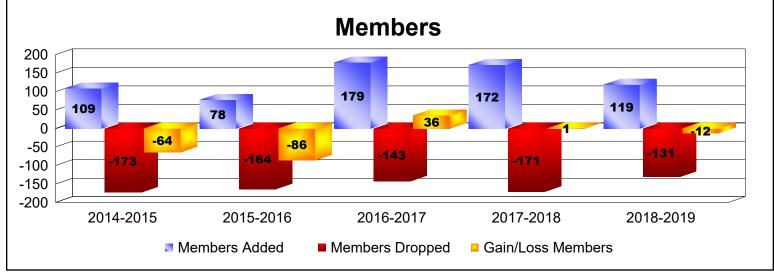


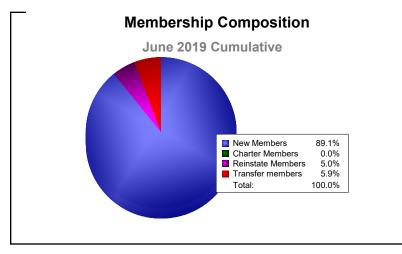


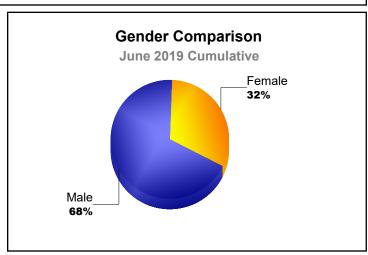


Year	New Clubs	Dropped Clubs	Gain/ Loss Clubs	New Members	Charter Members	Reinstate Members	Transfer Members	Total Member Added	Total Members Dropped	Gain/ Loss Members
2014-2015	0	-1	-1	103	0	4	2	109	-173	-64
2015-2016	0	-2	-2	68	0	7	3	78	-164	-86
2016-2017	1	0	1	130	25	10	14	179	-143	36
2017-2018	1	0	1	125	24	17	6	172	-171	1
2018-2019	0	-1	-1	106	0	6	7	119	-131	-12
Average	0	-1	0	106	10	9	6	131	-156	-25









MBR0065 Page 3 of 3 10/23/2019 1:29:21PM